

Downhill Plan B

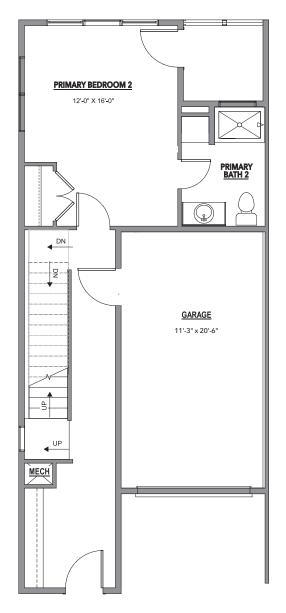


1,776 Square Feet

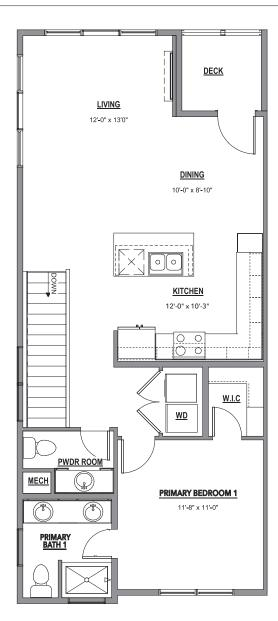




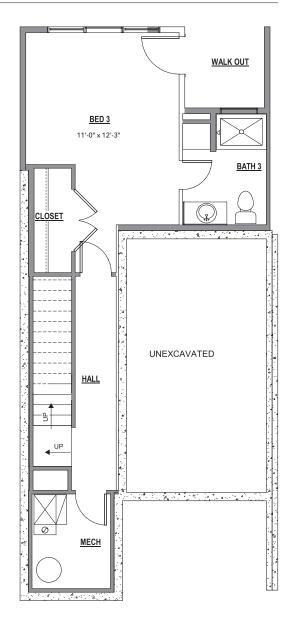
ElkHorn Downhill Plan B 1,776 Finished Square Feet







Plan B - Second Level



Plan B - Walk Out Level

All renderings and plans are artist's conceptions and subject to change without notice. All measurements, locations and features shown are approximate and may vary. All prices, features and materials are subject to change and availability. Equal housing opportPlany. Each site is subject to specific site conditions. If applicable, foundation design, exterior finishing and materials, grading/draining and commensurate retaining walls, decks/patios and supporting columns, and other items - may all vary from site to site. Consult your sales team for the specific conditions for your site. 10.31.2023